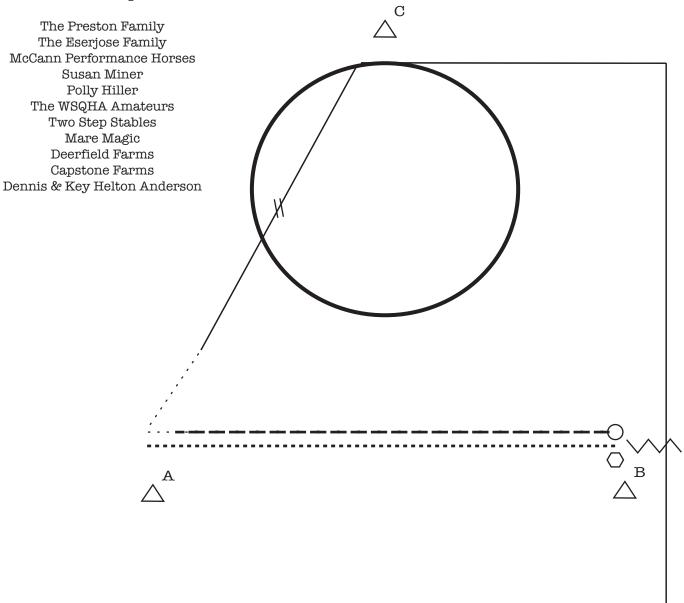
HORSEMANSHIP SHOW ONE

407 Slct Am 408 Slct Am 413 13 & U 414 14 - 18 418 AB 14 & U 419 AB 15 & 0

Thank you to our All Around Harris Saddle Sponsors

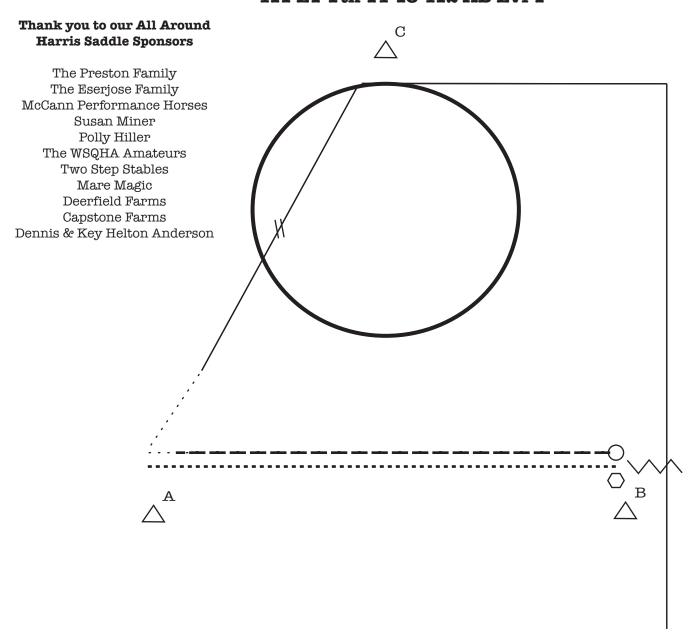


- 1. Jog from A to B.
- 2. At B stop and 1 1/2 turns to the right
- 3. Back one horse length and extended jog towards A
- 4. Walk and walk corner towards C.
- 5. Left lead with moderate pace and change leads half way.
- 6. At C gallop circle to the right.
- 7. Reduce speed at C and square corner towards B. Pattern is complete passig B

WALK
JOG/TROT
EXTENDED JOG/TROT
LOPE/CANTER ———
EXT/GALLOP ———
STOP 🔘
BACK VV
TURN O
LEAD CHANGE \\

HORSEMANSHIP SHOW ONE

403 Rk AM 404 Lvl 1 Am Slct 405 Lvl 1 Am 406 AB L 1 19 & 0 409 Rk Yth 410 L 1 13 & U 411 L1 Yth 14-18 412 AB Lvl 1




- 1. Jog from A to B.
- 2. At B stop and 1/2 turn to the right
- 3. Back one horse length and extended jog towards A
- 4. Walk and walk corner towards C.
- 5. Left lead with moderate pace and simple lead change half way.
- 6. At C increase pace through circle to the right.
- 7. Reduce speed at C and square corner towards B. Pattern is complete passig B

WALK
JOG/TROT
EXTENDED JOG/TROT
LOPE/CANTER ———
EXT/GALLOP ———
STOP 🔘
BACK VV
TURN O
LEAD CHANGE

HORSEMANSHIP SHOW ONE 401 AB w/t 415 L 1 yth 416 L 1 Am 417 AB

Lorem ipsum



- 1. Jog and square corner to C.
- 2. At C stop and back one horse length.
- 3. Walk to the corner and stop.
- 4. Quarter turn to the right.
- 5. Extend the jog past B. Pattern is complete passing B.

WALK
JOG/TROT
EXTENDED JOG/TROT
LOPE/CANTER ———
EXT/GALLOP ———
STOP \bigcirc
BACK VV
TURN O
LEAD CHANGE

HORSEMANSHIP SHOW TWO

407 Slct Am 408 Slct Am 413 13 & U 414 14 - 18

418 AB 14 & U 419 AB 15 & O

420 ApHC Non Pro Mstrs 50&0 421 Non Pro 35 & 0 424 ApHC 13 & U 425 14-18 426 Non Pro 428 SHP Non Pro 429 SHP Yth

Thank you to our All Around Harris Saddle Sponsors

The Preston Family The Eserjose Family McCann Performance Horses Susan Miner Polly Hiller The WSQHA Amateurs Two Step Stables Mare Magic Deerfield Farms Capstone Farms Dennis & Key Helton Anderson

- 1. Walk two horse lengths.
- 2. Lope left lead. Stop and back at B.
- 3. Lope left lead circle building speed
- 4. Change leads at B
- 5. Stop at C and approx 3/4 turn to the left
- 6. Extend the jog. Pattern is complete passing A.

WALK
JOG/TROT
EXTENDED JOG/TROT
LOPE/CANTER ———
EXT/GALLOP ———
STOP 🔷
BACK VV
TURN O
LEAD CHANGE \\

HORSEMANSHIP SHOW TWO

403 Rk AM 404 Lvl 1 Am Slct 405 Lvl 1 Am 406 AB L 1 19 & 0 409 Rk Yth 410 L 1 13 & U 411 L1 Yth 14-18 412 AB Lvl 1 422 Nov Yth 423 Non Pro Nov

Thank you to our All Around Harris Saddle Sponsors

The Preston Family
The Eserjose Family
McCann Performance Horses
Susan Miner
Polly Hiller
The WSQHA Amateurs
Two Step Stables
Mare Magic
Deerfield Farms
Capstone Farms
Dennis & Key Helton Anderson

- 1. Walk two horse lengths.
- 2. Lope left lead. Stop and back at B.
- 3. Lope left lead circle building speed.
- 4. Reduce speed at B
- 5. Stop at C and approx 3/4 turn to the left
- 6. Extend the jog. Pattern is complete passing A.

WALK
JOG/TROT
EXTENDED JOG/TROT
LOPE/CANTER ———
EXT/GALLOP ———
STOP 🔘
BACK VV
TURN O
LEAD CHANGE \\

HORSEMANSHIP SHOW TWO

401 AB w/t 415 L 1 yth 416 L 1 Am 417 AB 402 ApHC 10 & U 427 Non Pro

Thank you to our All Around Harris Saddle Sponsors

The Preston Family
The Eserjose Family
McCann Performance Horses
Susan Miner
Polly Hiller
The WSQHA Amateurs
Two Step Stables
Mare Magic
Deerfield Farms
Capstone Farms
Dennis & Key Helton Anderson

- 1. Walk two horse lengths.
- 2. Jog to B building speed.
- 3. Circle B at the extended jog.
- 4. At B stop and back.
- 5. 1/4 turn right and jog away. Pattern is complete passing A.

WALK
JOG/TROT
EXTENDED JOG/TROT
LOPE/CANTER ———
EXT/GALLOP ———
STOP 🔘
BACK VV
TURN O
LEAD CHANGE \\